
Virtual Receptionist and Information Kiosk



A network view of what Virtual Receptionist would look like and how the Patient / Carer would contact the Reception Teams in remote areas

ICS, STP Virtual
Receptionist
Command & Control
Centre



- Ability to hold video (F2F) conversations with remote Patients & Carers
- Ability to upload directions (wayfinding service)
- · Ability to locate relatives
- Ability to help complete check in




Carer 3, reception Hospital B, Trust A, kiosk 25


Ouery: "I cannot find my Mother, she was admitted today?"



Kiosk view









Kiosk View - Next menu

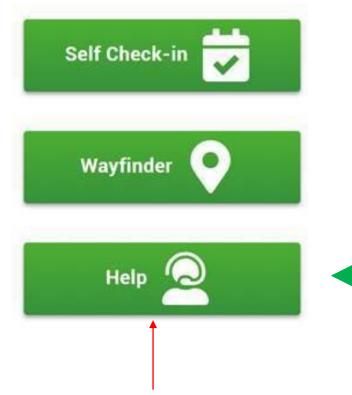




Check-in for your appointment

Get directions around the hospital

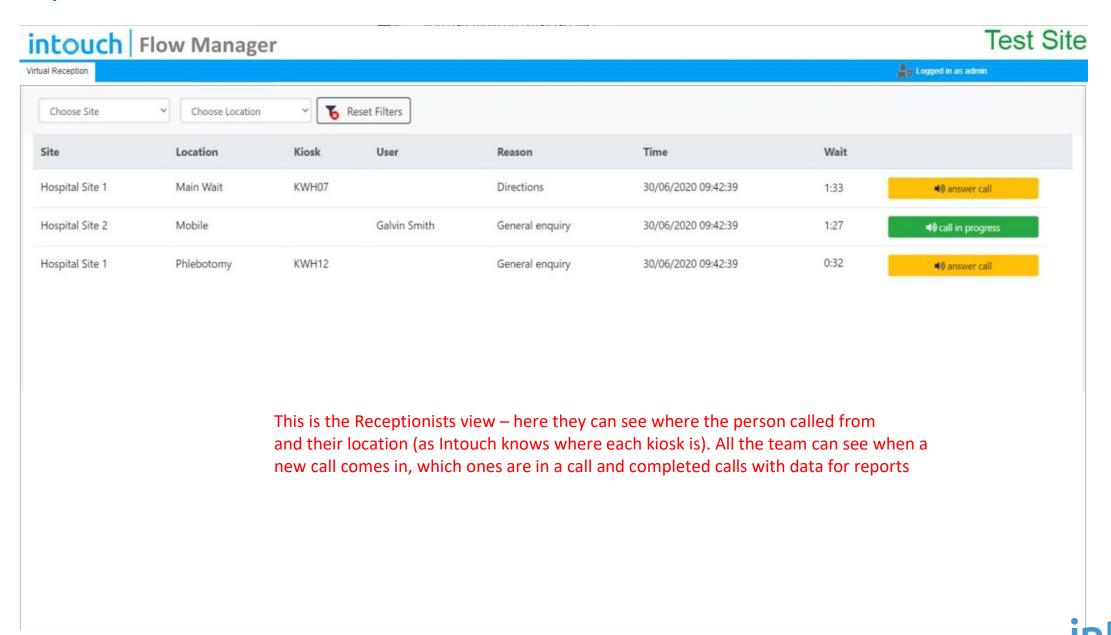
Speak to reception for assistance



Traditional type of icon to highlight to people that there is help either on the phone or video



Receptionist Dashboard



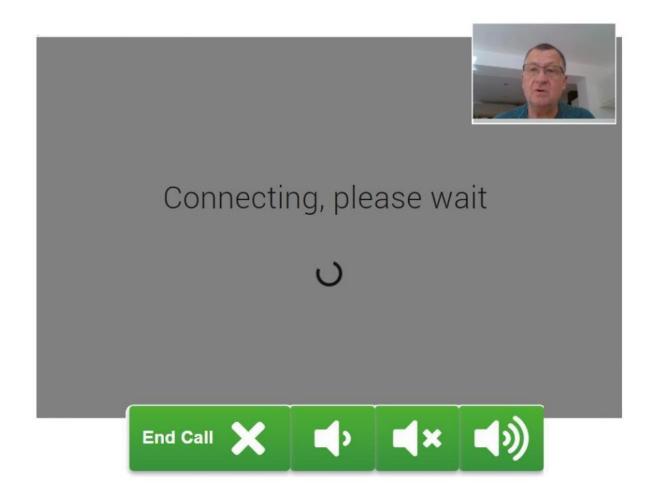
with health

Kiosk view (Patient / Carer)





This is what the screen of the Patient / Carer may look like after they have pressed the Help button





Kiosk view (Patient / Carer view)





This is screen shot of what the Patient / Carer would see when a Receptionist has answered their call





Virtual Receptionist Potential Kiosk Designs







Soundshower to no t allow other people to hearthe speaker -----e

unit.





Wide angle camera ensures that all heights are accounted for. -----e

Virtual Recep tionist 0

Rec eptionist

















Vinyl placed on floor to make sure the -----e patient is st ood in the correct place.



l(ing's calle9" Hospi;:! (J:JP-1

